

2 x 1 Seat arrangement



2 x 2 Seat arrangement

# **INTERIOR**



Tilt & Telescopic steering wheel



Sunvisor



Toilet (option)



Inside rack-Mood lamp (option)



TV &VTR (option)



Gradual parking brake (option)




Hot & cold cabinet (option)



Stepped floor (option)


# **POWER**

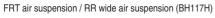





Engine (option)

# **SUSPENSION**







FRT / RR wide air suspension (BH119H)

# **EXTERIOR**



RHD (option)



Middle door (option)



Back eye camera & monitor (option)



Outside roof rack (option)



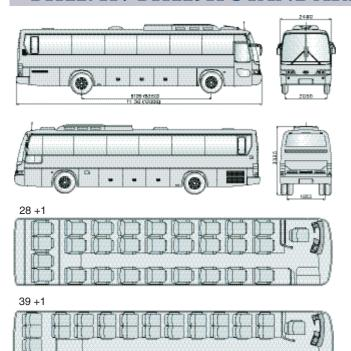
Luggage room

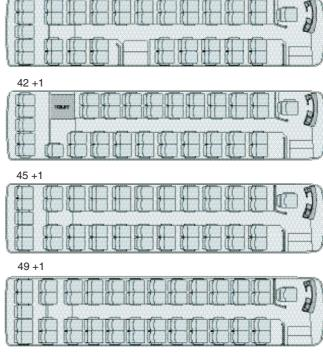


Defrosting delux mirror & window

# **BH117H / BH119H STANDARD SPECIFICATION**

41 +1





-		-		
Major Specifications				
BODY STRUCTURE	RIVETLESS SKELETON, STEEL BODY			
STEERING POSITION ENGINE MOUNTING	LEFT HAND DRIVE REAR			
PASSENGER CAPACITY	45+1 PERSONS			
External Dimensions (mm)	BH117H	BH119H		
OVERALL LENGTH	11,750	12,000		
OVERALL WIDTH	2,490	2,490		
OVERALL HEIGHT	3,325	3,325		
WHEEL BASE	6,100	6,350		
BODY OVERHANG (FRONT)	2,470	2,470		
BODY OVERHANG (REAR) TREAD (FRONT)	3,180 2,050	3,180 2,050		
TREAD (PRONT)	2,050 1.853	1,853		
meab (mean)	1,000	1,000		
Internal Dimensions (mm)	BH117H	BH119H		
INSIDE LENGTH	10,500	10,700		
INSIDE WIDTH	2,370	2,370		
INSIDE HEIGHT	1,970	1,930		
Weight (kg)	BH117H	BH119H		
PERMISSIBLE G.V.W	16,500	18,000		
CURB WEIGHT	12,000	12,250		
G.V.W	14,990	15,240		
Performance	BH117H	BH119H		
MAX SPEED	123km/h	123km/h		
MIN TURNING RADIUS	11.8m	12.0m		
GRADEABILITY(TAN $\theta$ )	0.36	0.36		
Frame				
	MONOCOQUE TYPE			
Engine				

Frame			
	MONOCOQUE TYPE		
Engine			
MODEL	DE12TI, DIESEL		
TYPE	4 CYCLE, WATER COOLED		
NO. OF CYLINDER	6, IN-LINE		
BORE & STROKE	123 X 155mm		
DISPLACEMENT	11,051cc		
MAX HORSE POWER	340ps/2,100rpm		
MAX TORQUE	135kg.m/1,260rpm		
COMPRESSION RATIO	16.5:1		
AIR CLEANER	DRY SINGLE PAPER ELEMENT		

Transmissio	on							
GEAR BOX			5 FORWARD &1 REVERSE					
	1st 6.744	2nd 4.207	3rd 2.526	4th 1.569	5th 1.000	REV. 6.857		
Wheel & Tire	9							
TIRE WHEEL		11R22.5-16PR TUBELESS RADIAL TYPE 8.25X22.5 WHEEL						
Suspension								
AIR SPRING (B DOUBLE ACTII STABILIZER BA	NG SHOC	,		T/RR WIDE	()			
Steering								
OPERATION		RECIRCULATED BALL WITH INTEGRAL POWER ASSISTED BY OIL						
GEAR RATIO				, 0,,,	, 1001012	22.4 :1		
STEERING CO STEERING WI			TILT & TELESCOPIC 2 SPOKE WHEEL WITH HORN BUTTON					
Air Service								
AIR PRESSUR AIR TANK AIR TAP FOR AIR DRYER	-	ATION		MAIN 5	g OL, BRAKE	0.0kg/cm <sup>2</sup> 25L+35L		
Brake								
SERVICE BRA DRUM SIZE LINING (w/t) LINING MAT PARKING BRA	ERIAL			FRONT 41 T 155/19m	0mm, REAF m, REAR 2	R 410mm 20/19mm SBESTOS		

AUXILIARY BRAKE

FACING DIMENSION

Clutch

MATERIAL

SPRING CHAMBER TYPE

NON-ASBESTOS

EXHAUST BRAKE-AIR OPERATED

DRY SINGLE PLATE WITH COIL SPRING DAMPER

OUTSIDE DIAMETER 430mm, THICKNESS 5mm

# BH117H / BH119H STANDARD SPECIFICATION

Axle

FRONT AXLE

 TYPE
 REVERSE ELLIOT 'I' BEAM

 CAPACITY
 BH117H : 6,000kg

 BH119H : 7,500kg
 BH119H : 7,500kg

REAR AXLE

TYPE BANJO FULL FLOATING
CAPACITY 10,500kg
FINAL GEAR RATIO 39/12(3.25) HYPOID

**Fuel Tank** 

400L

Horn

ELECTRIC TYPE

Wiper Arm & Motor

STEEL, VARIABLE SPEED (TIME DELAY RELAY)

**Electrical** 

 BATTERY
 12V DC/MF-200AH 2PIECE

 ALTERNATOR
 24V DC/150AMP

 STARTER
 24V DC/6.0KW

Meter & Gauge

TACHOGRAPH (ELECTRICAL WITHOUT RPM GAUGE)

AIR PRESSURE GAUGE

FUEL GAUGE VOLTMETER

TACHOMETER (RPM METER)
WATER TEMPERATURE GAUGE
ENGINE OIL PRESSURE GAUGE

Seat

DRIVER SEAT

TYPE UPHOLSTERY SAFETY BELT

PASSENGER SEAT

TYPE

**OTHERS** 

UPHOLSTERY SAFETY BELT AIR SUSPENSION TYPE CLOTH COVERING 3 POINT WITH ALARM

RECLINE TYPE
VINYL LEATHER COVERING
REEL TYPE

REEL TYPE GRIP, CUP HOLDER, POCKET

Glass

WINDSHIELD 2 SECTION UPPER TINTED LAMINATED CLEAR
SIDE WINDOW 1 SECTION FIXED TYPE TEMPERED GREEN
REAR WINDOW 1 SECTION FIXED TYPE TEMPERED CLEAR
DRIVE WINDOW SLIDING TYPE TEMPERED CLEAR

Door

ENTRANCE / EXIT DOOR
TYPE 1 SECTION OUTWARD SWING DOOR
OPERATING ELECTRICALLY CONTROLLED WITH AIR ASSIST

**Entrance Step** 

NUMBER OF STEP
MATERIAL
STEP MOULDING

2 STEP
FLOOR-CHECKED AL, WALL-PLAIN STEEL
ALUMINIUM
ALUMINIUM

Floor

STEPPED FLOOR(BH117H)

18mm(AISLE) 15mm(STEP) THICKNESS PLYWOOD WITH LARGE COIN PATTERN P.V.C. MAT

FLAT FLOOR(BH119H)

18mm THICKNESS PLYWOOD WITH LARGE COIN PATTERN P.V.C MAT

Audio

STEREO W/O ECHO TYPE AM/FM RADIO, CASSETTE STEREO,
9 SPEAKERS
ANTENNA ROOF HIGH

STICK MIC & JACK

**Interior Equipments** 

AIR CONDITIONER
ROOF RACK(INSIDE)
DEFROSTER
ENT. & DRIVER SEPARATOR
ENTRANCE HANDLE
CURTAIN PROTECTOR
CLOCK
DIGITAL TYPE
DRIVER CONSOLE BOX

ROOF ON TYPE (24,000 kcal/h)
ONE PIECE TYPE
HOT AIR
F.R.P
E.R.P
E.A.P
ELASTIC CORD
DIGITAL TYPE

Accessories

BUMPER(FRONT & REAR)
OUTSIDE REAR VIEW MIRROR
TOWING HOOK
FRONT & REAR
FIRE EXTINGUISHER
SUNSHADE
CURTAIN TYPE(LH/RH)
BATTERY STORAGE
1 AUTO & 1 LARGE MANUAL HATCHES ON ROOF

TOOL SET

\_\_\_\_\_

**EMERGENCY HAMMER** 

# **BH117H / BH119H OPTION SPECIFICATION**

#### **Options**

### FNGINE

- DE12TIS (360ps/145kgf.m)
- □ DE12TIS (340ps/145kgf.m, EURO II)
- □ DV11 (360ps/160kgf.m, EURO **I**II)
- □ DV11 (380ps/173kgf.m, EURO II): BH119H

#### **CHASSIS**

- RHD
- □ Auto T/M
- □ ZF Manual T/M with intarder
- Speed limiter
- □ Tire-11.00R-20-16PR □ Tire-12R22.5-16PR
- Automatic drain valve
- Coolant corrosion inhibitor filter
- □ Air pressure check tap
- □ Anti freeze pump □ Air gun set
- □ Alternator-180AMP □ Auto slack adjuster
- ABS & ASRHeavy duty radiator (without fan clutch)
- □ Twin air horn
- □ Dual air cleaner filter element

#### BODY

- □ Stainless steel (STS, side & rear)
- Middle swing exit door
- □ Emergency door
- Stepped floor (BH119H)

#### SEAT

- Passenger seat Cloth covering
- Conductor seat Folding type
- □ 28+1 (front door)
- □ 39+1 (front/middle door, sunken toilet)
- □ 41+1 (front/middle door)
- □ 42+1 (front door, on floor toilet)
- □ 49+1 (front door)

#### TRIN

- □ Small half opening type Side window
- Large half opening type Side window
- □ Colored glass-Bronze
- Destination board Front, small
- First aid box
- Wood grain Driver instrument panel
- Curtain assembly General
- Curtain assembly Peacock
- Inside rack Clear lamp
- □ Inside rack-Mood lamp
- Inside rack Closed with doorOutside roof rack & ladder
- □ Toilet (on floor type)
- □ Toilet (sunken type)

## HVAC

Roof on cooler (26,000/28,000 kcal/h)

4FA

- 1 Additional auto ventilator
- Passenger heater
- □ Preheater

### ELECTRICAL

- □ 14" TV & VCR
- □ 15" LCD TV & VCR, folding-middle
- □ 17"/20" LCD TV & VCR
- 'V' type TV antenna
- 'UFO' type TV antenna
- □ Analog clock
- □ Water cooler & tank
- □ Hot & cold cabinet
- Carvision (back eye camera)
- Stop button buzzer
- Kitchen board
- Stereo double deck typeEarphone set
- Tachograph (with RPM)
- Specifications are subject to change without prior notice.



## **EXPORTER**

### **DAEWOO BUS GLOBAL CORPORATION**

202-1,Ojung-dong, Ojung-gu, Bucheon, Gyeonggi-do, Korea Tel:82-32-680-6611~27 Fax:82-32-680-6610 http://global.daewoobus.com

## • MANUFACTURER

### **DAEWOO BUS CORPORATION**

188-9,Jeonpo-dong, Busan Jin-gu, Busan, Korea
Tel:82-51-811-4210, 520-5166~9 Fax:82-51-811-4055, 521-5147
http://www.daewoobus.co.kr





ROYAL CRUSTAR BH117H

ROYAL SPECIAL BH119H

